## Action swivel







## Technical data

product description

100SFL - upholstered backrest, Synchro mechanism, sliding seat, seat and backrest forward tilt

105SFL - mesh backrest, Synchro mechanism, sliding seat, seat and backrest forward tilt 110SFL - upholstered backrest, Synchro mechanism, sliding seat, seat and backrest forward tilt, headrest

115SFL - mesh backrest, Synchro mechanism, sliding seat, seat and backrest forward tilt, headrest

mechanism

Synchro SFL - adjustment of seat height, seat/backrest tilt movement synchronising mechanism with the possibility to adjust the resilience of the backrest to the weight of the sitting person with additional functions: sliding seat, seat /backrest tilt.

base

Five-star aluminium base.

Variant.

- chrome (polished aluminium)
- black powder coated aluminum (NEW)

armrest

Armrest P48PU - height adjustable armrest (range 100 mm) , sliding pad (range  $\pm$ -30 mm) with pivot option (30° on each side), polyurethane pad. Armrests P48PU are always black.

gas lift

Heavy duty - soft cushion improving comfort of seating.

castors / glides

- Hard castors for soft floors
- Soft castors for hard floors
- Teflon glides universal

seat

Black plastic cover; cold molded foam - density 80 kg/m3.

backrest Backrest bracket - color versions:

- polished aluminum

- black - powder coated aluminum (NEW)

Lumbar support element always upholstered in black Softline (SL-18).

Models with backrest upholstered in leather - rear part of back always covered with black

fabric STEP (code 60999). Type of backrest mesh: GZ.

headrest Adjustable headrest is always mesh upholstered.


net weight 100SFL - 20,5 kg


105SFL - 20,5 kg 110SFL - 21,5 kg 115SFL - 21,5 kg

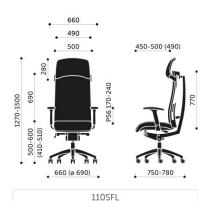
gross weight 100SFL - 25,0 kg

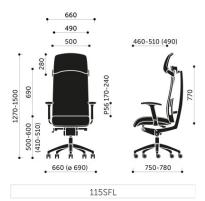
105SFL - 25,0 kg 110SFL - 26,0 kg 115SFL - 26,0 kg

## **Dimensions**









LV40003402577

Biroja adrese: Lāčplēša 125, LV-1003, Rīga